

Subject to modifications

Rotary Couplings

supported by ball bearings, twin, four and six passages ND 5, max. operating pressure 500 bar

Advantages

 Axial or radial pipe thread Manifould-mounting design optional

Max. operating pressure 500 bar

- Sturdy bearing (ball bearing)
- Low starting torque
- Protection against coolants
- Separate leakage port
- Long service life

Hydraulic applications

As hydraulic medium HLP as per DIN 51524-2 is prescribed. For the use of other media please contact us.

The diagrams on the following pages show the starting torque and the admissible continuous number of rotations as a function of the operating pressure.

If the rotary coupling is operated at the limit of performance (pressure + number of rotations), pay attention to sufficient supply of cooling air

pressed air free from water.

Thus, numbers of rotations up to 10 rpm are possible. A continuous operation with constant high number of rotations is not admissible, because the seals will become too hot for lack of lubrication.

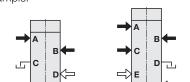
sible, e.g. air - oil - oil - air.



Please note the following:

- 1. The leakage of high-pressure seals can enter into the adjacent air passage.
- 2. If the hydraulic pressure is lower than the air pressure, air diffuses into the adjacent hydraulic passage and this can lead to malfunctions (air in oil).

Therefore, we recommend to separate the different media by means of an intermediate leakage passage as shown in the following example:

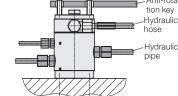


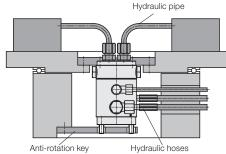
. Г.

Installation and connecting possibilities

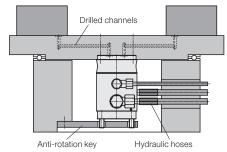
D







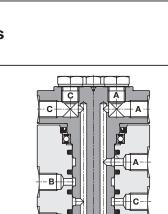
Manifold-mounting connection



Special versions are available on request.



F 9.281







Rotary couplings transfer liquid or gaseous media from a stationary to a rotating or swivelling machine part.

The most important fields of application are:

- Swivelling fixtures which cannot be connected by hoses.
- · Rotating fixtures that rotate with a determined number of rotations.
- Rotary indexing tables that move in one direction of rotation more than 360 degree.
- Machine tables with swivel movements in both directions.

Description

The oil supply at the housing is made by radial pipe threads that end in circular slots of the rotary piston. From there, the hydraulic oil is led upwards through axial bore holes. The pipe connection at the rotary piston can optionally be effected radially or axially. Alternatively, a manifold-mounting type with O-ring seals is available.

The starting torque is reduced by the following measures:

- The rotary piston is supported by ball bearinas.
- The running surfaces for the seals are
- nitrated, ground and polished.
- The special seals have low friction and are abrasion resistant.

A radial shaft seal protects the interior against dirt and coolants.

At the leakage port the little leakage can be led away in a controlled manner.

Important notes

Fixing is made precisely in axial direction at the housing or at the flange of the rotary piston.

The firmly-screwed component can be connected with pipes. To compensate the torque, the other part is connected to an anti-rotation key that offers sufficient freedom of motion and avoids forced conditions as well as axial forces. That is the reason why also here high-pressure hoses have to be used instead of pipes. The leakage port at the housing must not be closed to avoid malfunctions.

(see Technical data)

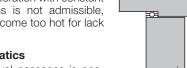
Use of pneumatics

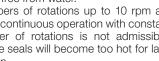
A prerequisite for pneumatic use is oiled com-

Hydraulics and pneumatics

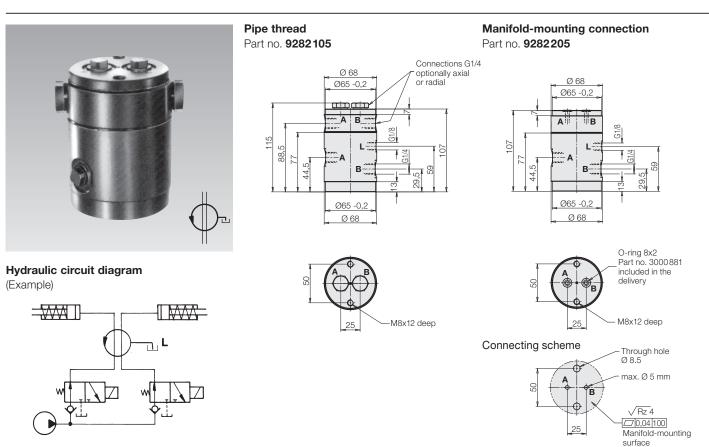
Mixed use of the individual passages is pos-Examples:







Twin passage rotary coupling



Technical data*

Number of passages	2
Port size	G 1/4
Nominal diameter	5 mm
Max. flow rate	12 l/min
Max. operating pressure	500 bar
Adm. number of rotations**	see diagram
Short-time service (ED \leq 10%) 100 bar	500 min-1
Continuous number of rotations (ED = 100%) 100 bar***	125 min-1
Continuous number of rotations (ED = 100%) 500 bar***	100 min-1
Max. starting torque	see diagram
Operating temperature	1060 °C
Max. leakage	25 cm³/100 h
Weight, approx.	2.8 kg

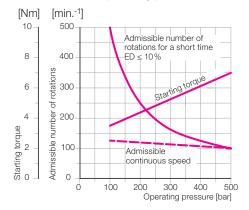
* With hydraulic oil HLP 22; 32; 46

** For continuous operation pay attention of sufficient supply of cooling air (max. housing temperature 60 °C). This also applies to possible special versions with FKM seals.

•

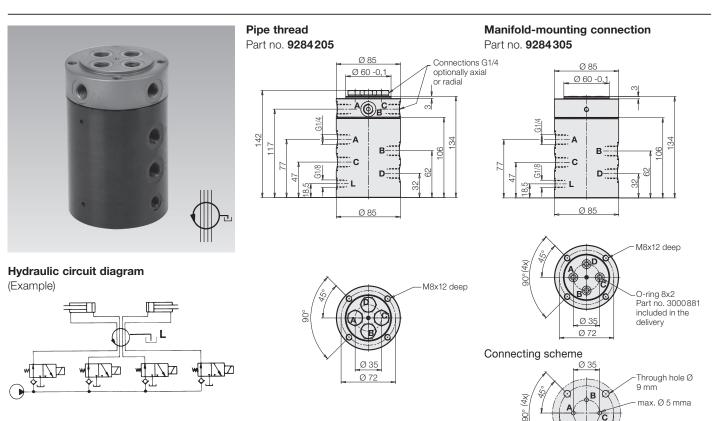
*** Environmental temperature 22 °C

Starting torque and and admissible number of rotations as a function of the operating pressure



•

Four passage rotary coupling



Technical data*	
Number of passages	4
Port size	G 1/4
Nominal diameter	5 mm
Max. flow rate	12 l/min
Max. operating pressure	500 bar
Adm. number of rotations**	see diagram
Short-time service (ED \leq 10%) 100 bar	200 min-1
Continuous number of rotations (ED = 100%) 100 bar***	50 min-1
Continuous number of rotations (ED = 100%) 500 bar***	40 min-1
Max. starting torque	see diagram
Operating temperature	1060 °C
Max. leakage	30 cm³/100 h
Weight, approx.	5.5 kg

* With hydraulic oil HLP 22; 32; 46

** For continuous operation pay attention of sufficient supply of cooling air (max. housing temperature 60 °C). This also applies to possible special versions with FKM seals.

*** Environmental temperature 22 °C

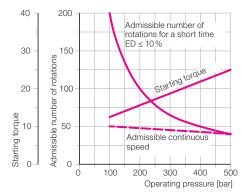
Starting torque and and admissible number of rotations as a function of the operating pressure

X

Ø 72

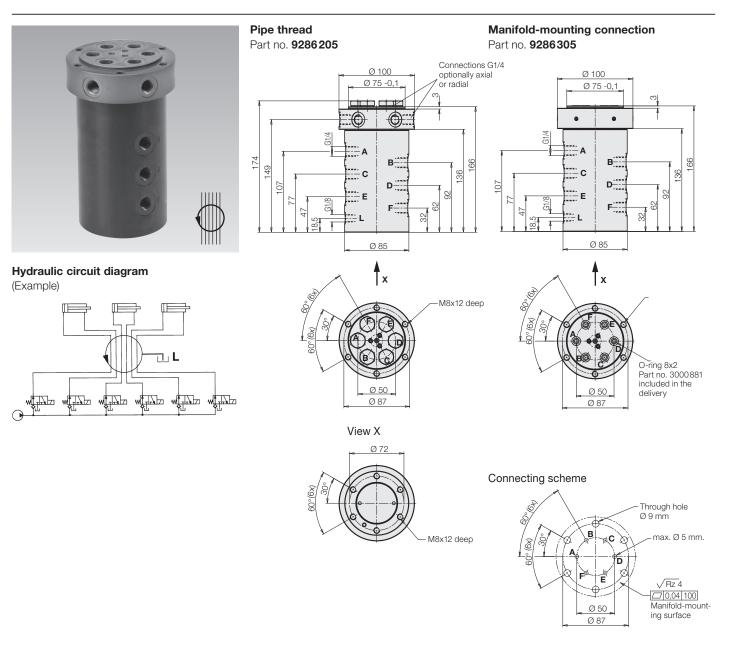
VRz 4 [__]0,04]100] Manifold-mounting surface

ØĎ



Subject to modifications

Six passage rotary coupling



Technical data* 6 Number of passages Port size G 1/4 Nominal diameter 5 mm Max. flow rate 12 l/min Max. operating pressure 500 bar Adm. number of rotations** see diagram Short-time service (ED ≤ 10%) 100 bar 125 min-1 Continuous number of rotations (ED = 100%) 100 bar*** 32 min-1 Continuous number of rotations (ED = 100%) 500 bar*** 25 min-1 Max. starting torque see diagram Operating temperature 10....60 °C 30 cm³/100 h Max. leakage Weight, approx. 7.1 kg

- * With hydraulic oil HLP 22; 32; 46
- ** For continuous operation pay attention of sufficient supply of cooling air (max. housing temperature 60 °C). This also applies to possible special versions with FKM seals.
- *** Environmental temperature 22 °C

Starting torque and and admissible number of rotations as a function of the operating pressure

