

Hydraulic Threaded-Body Clamping Module

pull-type, single and double acting, with anti-torsion device max. operating pressure 500 bar



Application

The hydraulic threaded-body clamping module pull-type was developed for screwing in into:

- standardized housings (see page 2)
- fixture bodies or manifold blocks (see figure 2)
- fixture base plates
 or intermediate plates for pallets
 or machine tool tables
 (see page 2)

Application examples

Figure 1 shows axial clamping of a workpiece in connection with a C-washer as per DIN 6371/6372. The hydraulic threaded-body clamping module is integrated in a standardized housing (dimensions see page 2).

The C-washer (loose part) has to be attached for each clamping process.

When clamping with **elastomer spring elements** (see figure 2) the workpiece has to be centered by a shoulder at the location flange, since only axial and radial clamping forces can be introduced by the elastomer spring element.

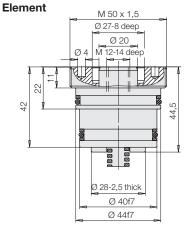
When using **disks** (see figure 3) centring is provided by the disks as the axial and radial forces are applied.

The decision, which clamping element has to be used, depends on the tolerance of the work-piece and the required axial retention forces.

Important notes

Operating conditions and other data see data sheet A 0.100.

In single-acting applications, please pay attention to the instructions for bleeding of the spring area on data sheet G 0.110.



Installation dimensions

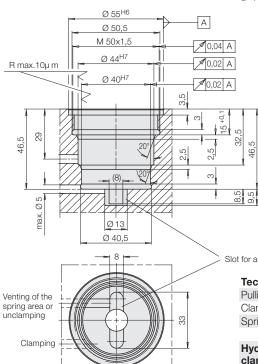


Figure 2 - Clamping with elastomer spring element

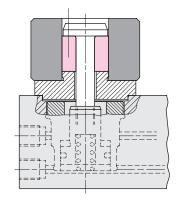
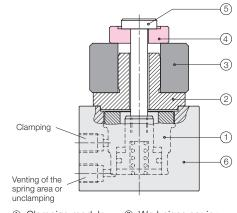


Figure 1 - Clamping with C-washer



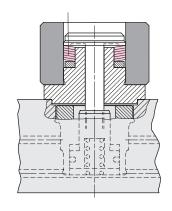
- ① Clamping module ② Workpiece carrier
- 3 Workpiece 4 C-washer 5 Tie rod
- 6 Housing for clamping module

t for anti-rotation device		
Technical data		
Pulling force at 500 bar	[kN]	24.5
Clamping stroke, pulling	[mm]	6.0
Spring force	[N]	80-200
		Part no.
Hydraulic threaded-body clamping module		1574811
Hydraulic threaded-body		

Figure 3 - Clamping with disk

clamping module with housing

(see page 2)

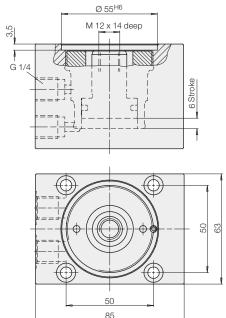


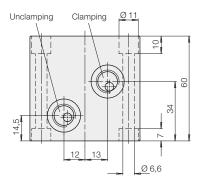
1574812

Dimensions Application example

Hydraulic threaded-body clamping module with housing








Hydraulic threaded-body clamping module with housing Part no. 1574812

Application example



Installation of hydraulic clamping modules in the base plate of a multiple clamping fixture.

Transmission of the clamping force is made by an elastomer spring element \emptyset 50 x \emptyset 17 x 32 mm high. The workpieces are centred by the shoulder at the flange.

In such an arrangement for clamping neither a wrench is required nor a C-washer has to be handled.