

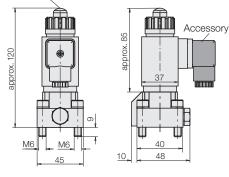
24 V DC

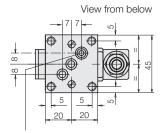
Directional Control Valves ND 4 electrically-operated for cable socket max. operating pressure 500 bar (350 bar)



2/2 and 3/2 directional control valves

Manual emergency operation





Bore hole for plug-in check valve

Technical data

poppet valve hermetically sealed					
4 screws M 6					
9.5 Nm					
Mounting plate see reverse					
Hydraulic characteristics					
500 bar					
8 l/min					
only in direction of arrow as in symbol					
HLP 22					

Ir

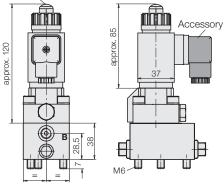
Electrical characteristics

Nominal voltage +5% -10%

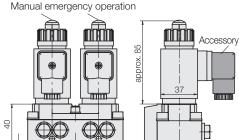
Inrush power	18 W
Holding power	18 W
Power consumption	18 W
Make time	100 ms
Brake time	50 ms
Max. cycles	2000/h
Duty cycle	100 % ED
Code class	IP 54
Connection	for cable socket EN175301-803 Form A

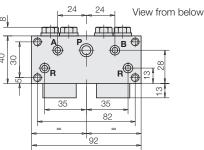
4/2 directional control valve

Manual emergency operation



4/3 directional control valve*





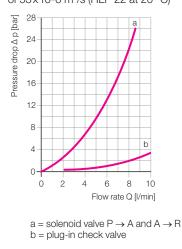
Ù

20 20

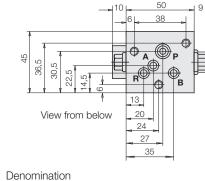
Li I

40

∆ p-Q characteristic curve for kinematic Viscosity of 53x10-6 m²/s (HLP 22 at 20 °C)



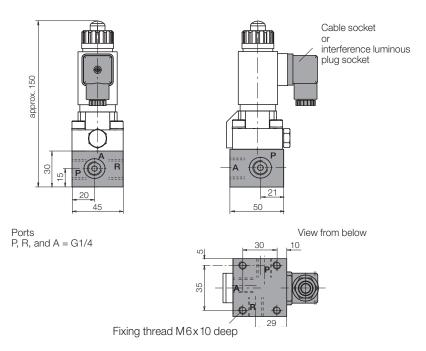
* max. 350 bar



Denomination	Symbol	with socket adapter Part no.
3/2 directional control valve GZ 3-1		2361 520
3/2 directional control valve GZ 3-1 R		2361 620
2/2 directional control valve GZ 2-1		2361621
2/2 directional control valve GS 2-1	w T	2361 622
3/2 directional control valve G 3-1		2362520
3/2 directional control valve G 3-1 R		2362620
4/3 directional control valve G 22-1*		2361 522
4/2 directional control valve G 4-1R		2362520 +2360 114

3

Single mounting plate for 2/2 and 3/2 directional control valve

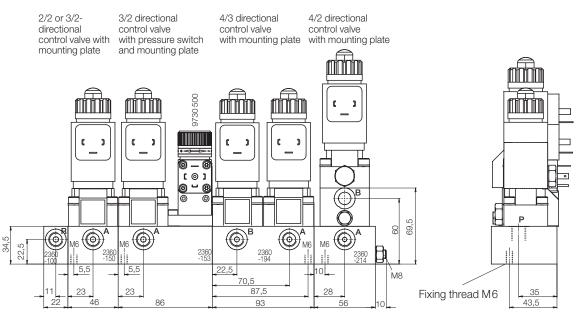


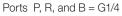
Accessories	Part no.
Cable socket as per EN175301-803 Form A	3141 012
Interference luminous plug socket	3141 477
Solenoid coil 24V/18W (spare part)	3142320
Plug-in check valve (spare part)	3815002
Single mounting plate	3534039

Sealing (spare part)

2/2 and	Ports P and R	O-ring 8 x 1.5	Part no. 3000343
3/2 directional control valve	А	5 x 1.5	3000340
4/2 and	Р	8 x 1.5	3000343
4/3 directional control valve	A, B and R	5 x 1.5	3000340

Example for series mounting plate combination





Example of ordering:

- 1 off mounting plate combination consisting of:
- 1 off input plate
- Part no. 2360 100
- 1 off series mounting plate Part no. 2360150
- 1 off series mounting plate Part no. 2360153
- 1 off series mounting plate Part no. 2360 194
- 1 off series mounting plate
- Part no. 2360214 1 off threaded rod M8 x 1000* Part no. 3300343
- * Minimum length = 2 x total length of all mounting plates + 40 mm

